

## Renewable Fuels for Aviation: EU perspective

Rémy Dénos DG Energy European Commission



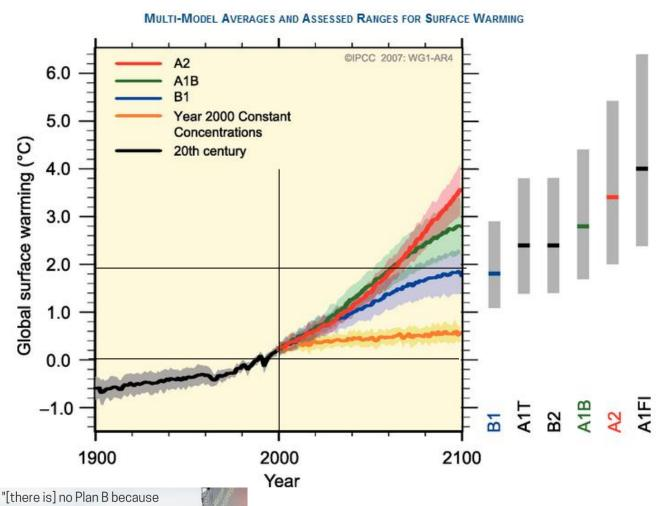
CAAFI – Core-JetFuel Cooperation workshop 28 April 2016 – Alexandria - USA



there is no Planet B."

-Ban Ki-moon

### Scenarios



A1 family: Future world of very rapid economic growth, global population that peaks in mid-century and declines thereafter, rapid introduction of new and more efficient technologies.

A2 family: Very heterogeneous world. The underlying theme is self-reliance and preservation of local identities.

B1 family: Convergent world with the same global population that peaks in midcentury and declines thereafter but with rapid change in economic structures toward a service and information economy, with reductions in material intensity and the introduction of clean and resource-efficient technologies



### EU Objectives 2020 - 2030 - 2050

	2020	2030	2050
GHG emissions	<b>-20</b> % (1 - wrt 1990)	<b>-40</b> % (5 - wrt 1990)	-80 to 95 %
Transport	-6% (4 - FQD - wrt 2010)	-20% (2, wrt 2008)	-60 % (2*, wrt 2008)
Share of RE in EU energy consump	<b>20</b> % (1) (3)	<b>27%</b> (5)**	
Transport	10% (3 - RED)		
Improvement in Energy Efficiency	<b>20</b> % (1) (6)	<b>27</b> % (5)	

### **Binding**

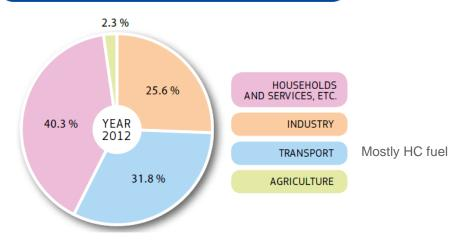
- (1) 2020 Climate Energy package, 2007
- (2) Transport White paper, 2011 \* 40% low carbon sustainable fuels in aviation by 2050
- (3) Renewable Energy Directive (RED), 2009, B, NREAP
- (4) Fuel Quality Directive (FQD), 2009, B
- (5) 2030 framework for climate and energy policies, 2014, \*\* binding at EU level only
- (6) Energy Efficiency Directive, 2012, B

### Each Member State 10%



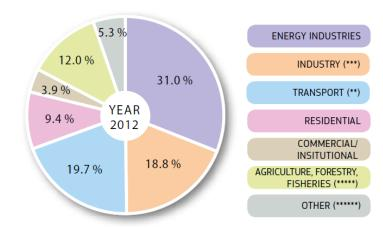
### Transport

### Final Energy Consumption - EU-28 BY SECTOR (Mtoe)

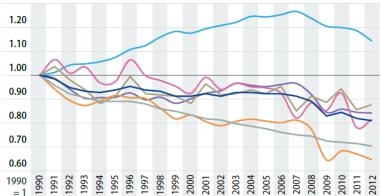




### GHG Emissions (\*) by Sector – EU-28 MILLION TONNES CO, EQUIVALENT



Energy Industries - Industry (\*\*\*) - Transport (\*\*) - Residential - Commercial/Institutional - Other (\*\*\*\*) - Total



Notes: (\*) Excluding LULUCF (Land Use, Land-Use Change and Forestry) emissions and International Bunkers; (\*\*) Excluding International Bunkers (international traffic departing from the EU); (\*\*\*) Emissions from Manufacturing and Construction and Industrial Processes; (\*\*\*\*) Emissions from Fuel Combustion in Agriculture/Forestry/ Fisheries, Other (not specified elsewhere), Fugitive Emissions from Fuels, Solvent and Other Product Use, Agriculture, Waste, Other.



### Final Consumption of Petrol, Diesel and Biofuels for Transport – BY FUEL 2012 (ktoe)

### Biofuels Production BY FUEL 2012 (ktoe)

# Biofuels in the EL

		SEL			5.3%	6 of fir	al cor	nsump
		FINAL CONSUMPTION OF PETROL AND DIESI FOR TRANSPORT (*)	Motor Gasoline	Gas Diesel Oil	BIOFUELS 👝	Biogasoline	Biodiesel	Other liquid biofuels (**)
E	U-28	272967.2	82368.6	190598.7	14501.0	2851.8	11637.5	11.7
	BE	7 990.7	1 206.5	6784.2	346.0	48.0	298.0	
	BG	2 152.6	540.2	1612.5	85.9		85.9	
	CZ	5 148.1	1639.9	3 508.2	275.3	56.1	219.2	
	DK	3 446.3	866.2	2 580.1	223.0		223.0	
	DE	47 450.0	17617.7	29832.3	2 9 1 2 . 9	791.8	2113.8	7.3
	EE	742.4	256.4	486.0	3.8	3.8		
	IE	3 437.9	1 282.2	2 155.7	104.1	47.9	56.2	
	EL	4945.9	3 097.1	1848.8	123.9		123.9	
	ES	25 196.8	4777.6	20 419.2	2 087.3	198.4	1888.9	
	FR	39657.6	7 628.1	32 029.5	2 693.5	413.5	2 280.0	
	HR	1763.2	615.6	1 147.6	36.9	1.3	35.7	
	IT	30 680.4	8769.9	21 910.5	1 367.9	105.1	1 262.9	
	CY	682.8	398.9	283.8	15.8		15.8	
	LV	853.2	232.1	621.1	21.5	6.4	15.1	
	LT	1 256.7	231.1	1025.6	60.5	8.4	52.1	
	LU	2 144.8	358.8	1 785.9	48.8	1.3	47.4	0.2
	HU	3 5 2 6 . 7	1 282.6	2 244.1	155.1	52.1	103.0	
	MT	171.5	77.2	94.3	1.8		1.8	
	NL	10530.4	4151.1	6379.3	334.8	124.5	210.3	
	AT	6775.9	1607.6	5 168.3	478.7	67.5	411.2	
7	PL	13 620.2	3 822.2	9 7 9 8 . 1	822.9	153.9	669.0	
	PT	4969.8	1 180.2	3 789.6	274.6	2.7	267.8	4.2
	RO	4781.4	1331.2	3 450.1	217.6	58.9	158.7	
	SI	1807.8	525.8	1 282.0	50.9	5.1	45.8	
	SK	1 925.6	554.7	1 370.9	90.9	17.8	73.1	
	FI	3 733.6	1 387.5	2 346.1	265.8	90.1	175.7	
	SE	6539.0	2776.5	3 762.5	518.4	205.5	312.9	
	UK	37 035.9	14 153.5	22 882.5	882.2	391.7	490.5	

				and the state
	TOTAL	Biogasoline	Biodiesel	Other liquid biofuels (*)
EU-28	11532.5	2 0 3 5 . 9	9 187.9	308.7
BE	449.5	155.7	264.6	29.1
BG	7.1		7.1	
CZ	218.6	65.9	152.6	
DK	97.4		97.4	
DE	2976.4	393.7	2 492.0	90.7
EE				
IE	24.5		24.5	
EL	124.3		124.3	
ES	638.0	193.4	444.6	
FR	2388.3	422.1	1966.2	
HR	34.7		34.7	
IT	370.8	57.8	253.6	59.4
CY	5.8		5.8	
LV	81.4	1.0	80.4	
LT	107.6	13.3	94.3	
LU				
HU	281.6	152.7	128.9	
MT	2.4		2.4	
NL	1040.2		1 040.2	
AT	237.3	70.9	166.4	0.0
PL	677.6	122.4	555.2	0.1
PT	273.0		268.8	4.2
RO	131.2	42.5	88.7	
SI	0.9		0.9	
SK	151.2	51.9	99.3	
FI	273.1		257.3	15.8
SE	634.5	206.4	318.8	109.3
UK	305.0	86.2	218.8	

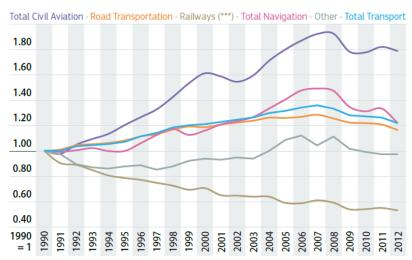
14.5 tons
=
30% of EU
aviation fuels



### **Aviation in Transport**

### GHG Emissions from Transport – EU-28 BY MODE (MILLION TONNES CO, EQUIVALENT)

### INCLUDING INTERNATIONAL BUNKERS



Notes: (\*) Excluding International Bunkers (international traffic departing from the EU);

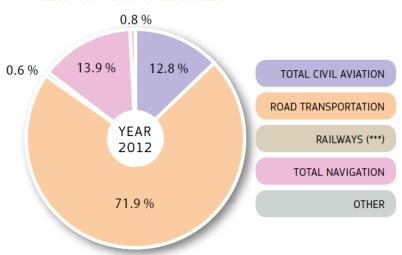
(\*\*) Including International Bunkers but excluding LULUCF; (\*\*\*) Excluding indirect
emissions from electricity consumption; (\*\*\*\*) Combustion emissions from all remaining transport activities including pipeline transportation, ground activities in airports and harbours, and off-road activities.

### In 2012 EU-28:

- Final energy consumption of the air transport sector was ~50 Mtoe.
- GHG emissions from the aviation sector (incl. international bunkers) represent 12.8% of Transport GHG emission or 2.5% of total emission

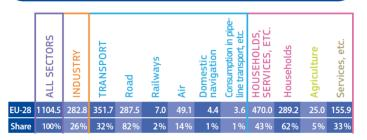
### GHG Emissions from Transport – EU-28 BY MODE (SHARE %)

### INCLUDING INTERNATIONAL BUNKERS



Notes: (\*) Excluding International Bunkers (international traffic departing from the EU);
(\*\*) Including International Bunkers but excluding LULUCF; (\*\*\*) Excluding indirect
emissions from electricity consumption; (\*\*\*\*) Combustion emissions from all remaining
transport activities including pipeline transportation, ground activities in airports and
harbours, and off-road activities; (\*\*\*\*\*) Total transport share in total emissions.

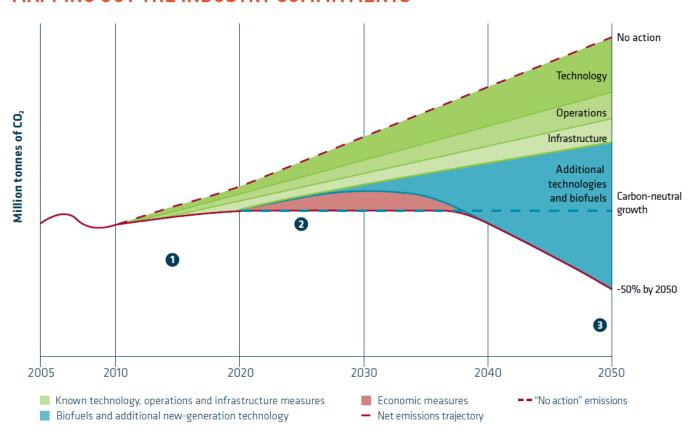
### Final Energy Consumption BY SECTOR 2012 (Mtoe)







### MAPPING OUT THE INDUSTRY COMMITMENTS



- **1\_**Improve fleet fuel efficiency by 1.5% per year from now until 2020
- **2\_**Stabilise net emissions from 2020 through carbonneutral growth
- **3\_**By 2050, net aviation carbon emissions will be half of what they were in 2005

(Schematic, indicative diagram only)



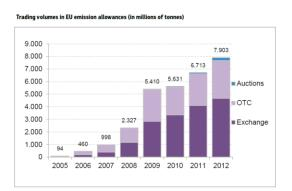
### **Emission Trading Scheme**

- Initiated in 2005 Cap and trade
- Phase I 2005-2007
- Phase II 2008-2012
- Phase III 2013-2020
- Inclusion of Aviation in ETS since 2012 (Directive 2003/87/EC)

Article 1

Historical aviation emissions for the purposes of paragraphs 1 and 2 of Article 3c of Directive 2003/87/EC are set at 219 476 343 tonnes of CO<sub>2</sub>.

 2014 revision (Regulation 421/2014) intra-european traffic only



EU ETS sector:

11000 power stations in
31 countries + aviation
~45% of GHG emissions
(- 21% wrt 2005)

Non-trading sector

(-10% wrt to 2005)

Countries + aviation
-20% by
2020
(wrt to 1990)

Phase IV: beyond 2020

The overall number of emission allowances will decline at an annual rate of 2.2% from 2021 onwards, compared to 1.74% currently.





# 2011 Biofuel Flight Path

- Part of the
  European
  Industrial
  Bioenergy
  Initiative (EIBI)
  of the EU Set Plan
- 2011-2020
- 2 million tons per year by 2020 (i.e. ~ 4% of current volumes)

2015

Time horizons	Action	Aim/Result
Short-term	Announcement of action at	To mobilise all stakeholders
(next 0-3 years)	International Paris Air Show	including Member States.
	High level workshop with financial	To agree on a "Biofuel in Aviation
	institutions to address funding	Fund".
	mechanisms.	
	> 1,000 tons of Fisher-Tropsch biofuel	Verification of Fisher-Tropsch
	become available.	product quality. Significant
		volumes of synthetic biofuel
		become available for flight
	Production of aviation class biofuels in	testing.  Regular testing and eventually
	the hydrotreated vegetable oil (HVO)	few regular flights with HVO
	plants from sustainable feedstock	biofuels from sustainable
		feedstock.
	Secure public and private financial and	To provide the financial means for
	legislative mechanisms for industrial	investing in first of a kind plants
	second generation biofuel plants.	and to permit use of aviation
		biofuel at economically acceptable
		conditions.
	Biofuel purchase agreement signed	To ensure a market for aviation
	between aviation sector and biofuel	biofuel production and facilitate investment in industrial 2 <sup>nd</sup>
	producers.	generation biofuel (2G) plants.
	Start construction of the first series of	Plants are operational by 2015-16.
	2G plants.	riants are operational by 2013-10.
	Identification of refineries & blenders	Mobilise fuel suppliers and
	which will take part in the first phase of	logistics along the supply chain.
	the action.	
Mid-term	2000 tons of algal oils are becoming	First quantities of algal oils are
(4-7 years)	available.	used to produce aviation fuels.
	Supply of 1.0 M tons of hydrotreated sustainable oils and 0.2 tons of synthetic	1.2 M tons of biofuels are blended with kerosene.
	aviation biofuels in the aviation market.	with kerosene.
	Start construction of the second series of	Operational by 2020.
	2G plants including algal biofuels and	operational by 2020.
	pyrolytic oils from residues.	
Long-term	Supply of an additional 0.8 M tons of	2.0 M tons of biofuels are blended
(up to 2020)	aviation biofuels based on synthetic	with kerosene.
	biofuels, pyrolytic oils and algal	
	biofuels.	
	Further supply of biofuels for aviation,	Commercialisation of aviation
	biofuels are used in most EU airports.	biofuels is achieved.



### Past and ongoing initiatives at EU level

### Coordination

Bio Fuel FP Core Team

### **Biojetmap**

(DG ENER, Tender to synthesize demo flights)



(DG MOVE/RTD FP7, 1.2 MEur EU funding, 2013-2017, Coordination Action, overview of RTD, RTD roadmap)

### Forum AE

(DG RTD - 1.2 MEur EU funding , 2013-2017, Coordination Action, Technical focus, NOx, PM, not BF centric)

### **Policy**

### Bio Fuel Flight Path

(DG ENER, towards large scale production in the EU, 2 Mt by 2020)

### EuroCAEP

(DG MOVE, ICAO)

### **ACARE WG3**

(Environnent, partial focus on biofuels)



### Research



(DG RTD, 2008-2012endurance test on a helicopter engine)

### Alfa-Bird

(DG RTD, 2008-2012, 6.8 MEur, biofuel characterisation)

### Swafea

(DG MOVE, Study on sustainability)

### Solar Jet

(DG RTD, 2011-2015, 2.1 MEur, biofuel forom a solar reactor)



### Demo

### **ITAKA**

(DG RTD, 10 MEur EU funding 2012-2015, production + flight)

### **Biorefly**

(DG ENER, 13.7 MEur Eu Funding, 2 000 t + flights)

### **BFSJ**

(DG ENER, 2014, 60 months, 27.8 MEur,



(1.0 bEur Eu Funding + 2.8 bEur from industry, incl. in-kind)



### Flights and Production

### Flights:

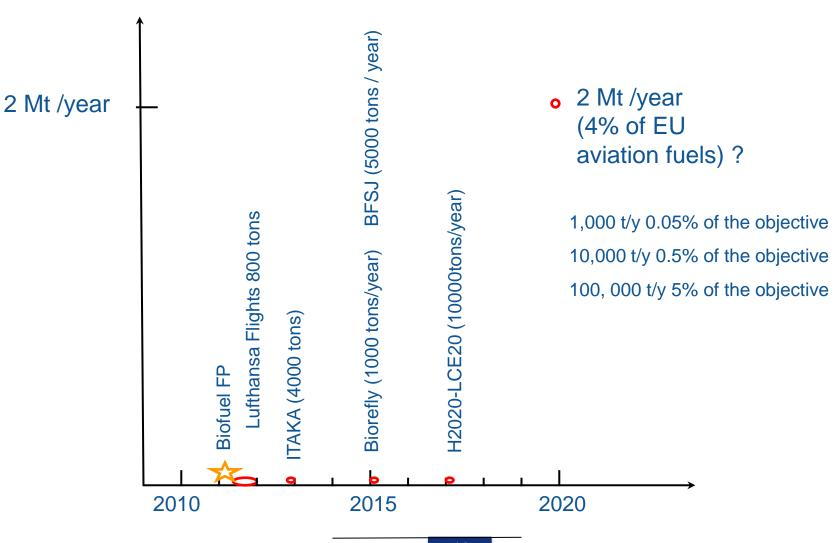
- IATA: 1600 flight worldwide using bio-kerosene blends
- Lufthansa: 1189 flights Frankfurt-Hamburg involving 800 tons of biokerosene July-December 2011

### **Production (EU)**

- Neste (FI): by batches
  - Frankfurt-Hamburg (6 months) 1189 flights Lufthansa 800 tons,
  - Itaka (2012-2015, 9.9 MEur EU, 17.4 MEur total, 4000 tons)
- Biorefly (2000 tons/year, 2<sup>nd</sup> gen., 2015) BioChemtex (IT)
- BSFJ (4000 tons/year, 2015) Swedish Biofuels

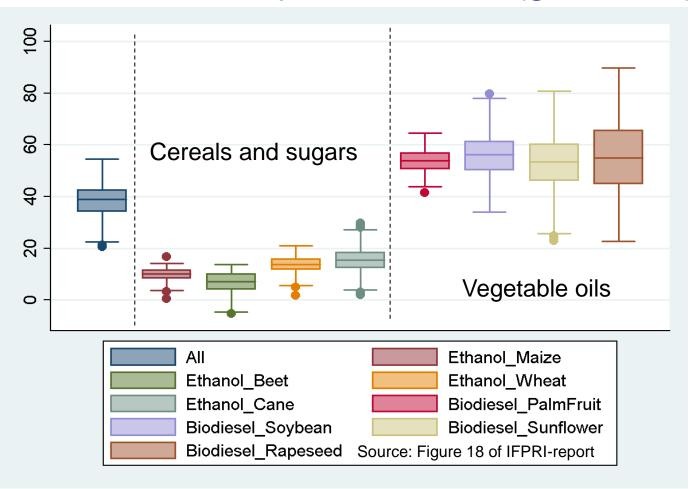


### Where are we today?





### Feedstock specific results (gCO2/MJ)



### European Commission

### **ILUC** Directive

2015/153 amending Fuel Quality Directive (98/70/EC) and the Renewables Energy Directive (2009/28/EC)

- Renewable transport fuels of non-biological origin
- 1<sup>st</sup> generation biofuels capped to 7%
- Member States to report about Indirect Land Use Change
- Indicative target of 0.5% of advanced biofuels, count double
- Transposition deadline 10/09/2017
- In the case of suppliers of biofuels for use in aviation, Member States may permit such suppliers to choose to become contributors to the reduction obligation provided that those biofuels comply with the sustainability criteria
- Installation starting operation after 5 October 2015 shall produce fuels with at least 60% of GHG savings.



### H2020: 2016 & 2017

### LCE-20-2016-2017: Enabling pre-commercial production of advanced aviation fuels

- Pre-commercial plant based on sustainable feedstock (~10,000 tons/year)
- Off-take agreement
- Overall business solution

15 MEur in 2016, 10 MEur in 2017



### MG-1.1-2016: Reducing energy consumption and environmental impact of aviation

- Development of screening and optimisation tools aiming at quantifying the added value of alternative fuels from the jet fuel as well as development of design tools aiming at assessing the impact of different fuel compositions on engine components and fuel systems.



### WP2016-2017: Other Actions

### 29. Coordination of renewable fuel stakeholder's strategy in the field of aviation

...

- ✓ An update and renewed approach to the 2011 Biofuel Flight Path is needed ...
- ✓ Support to set-up an organisational framework involving key stakeholders in the field ...
- ✓ covering production, distribution and use of renewable fuels
- ✓ and tackling the different aspects:
- Research and Innovation, sustainability, industrial production, legal framework (including in Member States) and financing mechanisms.
- ✓ The action will foresee resources to perform studies.

<u>Type of Action</u>: Public Procurement - 1 direct service contract

Indicative timetable: 1st quarter 2016

Indicative budget: EUR 1.20 million from the 2016 budget



### Summary

- Biofuel development has been driven by surface transport
- The Renewable Energy Directive and the Fuel Quality Directive yielded important achievements
- ILUC Directive caps 1st gen to 7%, advices 0.5% for 2<sup>nd</sup> generation
- Unlike road transport, aviation is bound to liquid drop-in fuels on the medium term
- Unlike road transport, aviation is global i.e. EU only solutions are not satisfactory
- The financing of excess costs needs to be solved
- The post 2020 conditions are unclear
- How to be sure that initiaves will ultimately coherent with international context?



### What's Next?

### 2015

International: Paris UNFCCC conference

### **Summer 2016:**

- The Commission will propose legislation to achieve the greenhouse gas reduction target.
- Communication on decarbonisation of transport

### End of 2016

 Propose for a new Renewable Energy Package including a new policy for sustainable biomass and biofuels



## Renewable Fuels for Aviation: EU perspective

Rémy Dénos DG Energy European Commission

